# EUPHORIA II

#### 50 M MAYRA YACHTS









Superb 50m Mayra Yachts "EUPHORIA II" offers guests a variety of luxurious living spaces across her four-deck layout.

Her interior design is a mix of soft, light-coloured furnishings mixed with darker finishes such as grained wood. The mid-ship windows bring the interior to life not only with natural light flooding in, but also with stunning views.

She can comfortably accommodate up to 12 guests in 5 sumptuous staterooms, including a fullbeam master suite on the main deck with a private office, two VIP suites and two twin cabins with pullmans on the lower deck. She is also capable of carrying up to 9 crew onboard to ensure a relaxed luxury yacht experience.

She boasts a fabulous sun deck Jacuzzi, a gym and a wide selection of water toys.

#### **KEY FEATURES**

Accommodate up to 12 guests in 5 luxurious staterooms Full beam Master cabin on the main deck Exceptionally large exterior space Spacious interior filled with natural light Gym and jacuzzi on the sky deck Stabilizers at anchor and underway

# EXTERIORS EUPHORIA II





















E

Nil












# INTERIORS EUPHORIA II

R






MAIN DECK SALON

## UPPER DECK SALON

14.10%











#### **GUEST ACCOMMODATION**

**"EUPHORIA II"** has a four-deck layout and can accommodate up to 12 guests in five sumptuous staterooms, including a full-beam master suite on the main deck with a private office, two VIP suites and two twin cabins with pullman on the lower deck.

## AASTER CABIN

\*\*

e.










## MASTER CABIN BATHROOM





### VIP CABIN 1










#### VIP CABIN 2









# TWIN CABIN 2

-






Ina I



OVERVIEW		CONSTRUCTION	
TYPE	Motor Yacht	HULL MATERIAL	Steel
BUILDER	Mayra Yachts	ENGINES	
MODEL	Custom	2 х САТ С32 ACERT 1193 BKW ( 1600 внр ) ④ 2300 RPM	
YEAR	2016 refit 2022		
FLAG Exterior styling & concept Interior deisgner	Marshall Islands Ken Freivokh Design Ken Freivokh Design,	PERFORMANCE & CAPABILITIES CRUISING SPEED FUEL CONSUMPTION AT CRUISING SPEED TOP SPEED	12 Knots 350 Liters/Hr 16.5 Knots
DIMENSIONS		ΤΑΝΚ CAPACITY	
LENGHT	49.56 m (162' 7")	Fuel capacity	73,000 L
BEAM	8.45 m (27' 9")	WATER CAPACITY	15,000 L
DRAFT	2.7 m (8' 10")	TENDER & TOYS	
ACCOMMODATION		William Tender 620	
GUESTS SLEEPING	12 12 5 3 Double, 2 Twin	2 x F5 seabob, 2 x YAMAHA SEAWING II underwater scooters,	
GUESTS CRUISING		2 x tamaha seawing it underwater scooters, 2 x inflatable kayaks,	
CABINS TOTAL CABINS CONFIGURATION		2 x inflatable paddle boards,	
CREW 9	9	1 x wake board, 1x water ski, 1 x Efoil surf,	
		A DOUGHNUT.	







# EUPHORIA II

50 M MAYRA YACHTS